





Fairfax, Virginia / July 29th & 30th, 2016

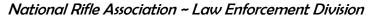
PATROL DIVISION RESULTS

	Mana	•		С	ourse of I	Fire		Final
	Name	Agency	1	2	3	4	5	Tactical Score
1	Dix	Montgomery County Police Department	67.77	99.44	87.43	72.23	92.73	419.60
2	Roeske	Fairfax County Police Department	55.98	115.34	85.94	99.77	64.15	421.18
3	Sun	McKinney Police Department	52.91	103.53	91.88	79.84	115.98	444.14
4	Hanidias	Fairfax County Police Department	72.59	125.06	95.69	81.14	78.06	452.54
5	Swinford	Montgomery County Police Department	60.55	89.31	111.69	81.96	112.56	456.07
6	Wood	U.S. Immigration & Customs Enforcement / DHS	62.92	114.98	92.51	91.04	96.35	457.80
7	Albarran	U.S. Immigration & Customs Enforcement / DHS / HSI	55.87	100.09	118.28	82.81	105.29	462.34
8	Albert	Beaver Police Department	67.84	110.84	92.39	86.35	126.60	484.02
9	Turbeville	Dorchester County Sheriff's Office	65.68	124.69	94.01	109.69	93.40	487.47
10	Talbert	Richmond Police Department (Retired)	61.53	157.96	90.27	92.92	88.88	491.56
11	Lundberg	Dorchester County Sheriff's Office	64.44	130.50	108.61	99.58	92.24	495.37
12	Dwyer	U.S. Immigration & Customs Enforcement / DHS / HSI	67.83	135.30	94.39	80.30	124.31	502.13
13	Bedford	West Hartford Police Department	52.49	82.62	93.91	159.23	119.21	507.46
14	Wiesner	U.S. Border Patrol	67.09	123.54	86.96	91.36	148.11	517.06
15	Lehr	Fairfax County Police Department	72.12	179.29	97.12	84.73	94.29	527.55
16	Lally	DC Metropolitan Police Department	69.44	148.42	115.25	77.59	122.48	533.18
17	Sloan	Fairfax County Police Department	75.31	132.11	78.95	122.05	129.66	538.08

DNF = Did Not Finish

DQ = Disqualified

NS = No Show







Fairfax, Virginia / July 29th & 30th, 2016

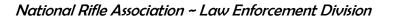
PATROL DIVISION RESULTS

	Nome	Aganasi		С	ourse of F	Fire		Final
	Name	Agency	1	2	3	4	5	Tactical Score
18	Danneman	Fairfax County Police Department	68.10	117.56	142.61	110.55	108.01	546.83
19	Post	Dorchester County Sheriff's Office	69.40	184.97	102.24	91.20	103.01	550.82
20	Heiden	Fairfax County Police Department	69.47	156.69	120.62	104.74	99.96	551.48
21	Barney	U.S. Immigration & Customs Enforcement / DHS / HSI	101.84	160.35	108.30	81.28	101.10	552.87
22	Weaver	Montgomery County Police Department	90.11	143.11	108.88	100.69	121.63	564.42
23	Sanders	Fairfax County Police Department	81.60	132.25	157.90	97.16	98.20	567.11
24	Pearce	Richmond Police Department	98.44	153.41	100.92	118.33	107.88	578.98
25	Billings	Dorchester County Sheriff's Office	91.02	110.60	191.00	90.23	97.17	580.02
26	Bui	Fairfax County Police Department	81.02	128.08	136.34	97.09	140.38	582.91
27	Billings	Petersburg Bureau of Police (Retired)	93.12	153.38	125.72	122.50	92.02	586.74
28	Jesuitas	Montgomery County Police Department	81.38	136.56	160.01	109.97	116.03	603.95
29	Wellington	U.S. Customs & Border Protection	110.70	220.64	116.53	135.55	122.10	705.52
30	Ciarrocchi	Fairfax County Police Department	96.56	192.12	157.50	105.60	172.49	724.27
31	Billstein	U.S. Army	111.27	171.04	163.16	125.98	162.98	734.43
32	Guthrie	U.S. Army	123.39	154.56	159.56	138.27	184.72	760.50
33	Greene	Fairfax County Police Department	90.99	223.61	177.58	129.75	142.57	764.50
34	Dawson	Fairfax County Police Department	156.45	200.24	205.34	143.30	146.00	851.33

DNF = Did Not Finish

DQ = Disqualified

NS = No Show







Fairfax, Virginia / July $29^{th} \& 30^{th}$, 2016

PATROL DIVISION RESULTS

				Final					
	Name	Agency		1	2	3	4	5	Tactical Score
35	Koenigsberg	Fairfax County Police Department		112.64	263.61	170.42	133.95	243.46	924.08
36	Hylinski	Town of Vienna Police Department		122.21	234.00	240.00	171.82	173.60	941.63
37	Moseley	Fairfax County Police Department		159.88	319.31	470.00	179.02	235.89	1364.10
38	Donohue	Fairfax County Police Department							NS
39	Rasmussen II	NCIS							NS
40	Hoyt	Montgomery County Police Department							NS
		DNF = Did Not Finish	DQ = Disqualifi	ed	NS = I	Vo Show			



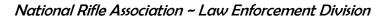
National Rifle Association ~ Law Enforcement Division

TACTICAL POLICE COMPETITION



Fairfax, Virginia / July 29th & 30th, 2016

	Nama	Amanau		C	ourse of I	ire		Final Tactical
	Name	Agency	1	2	3	4	5	Score
1	Meyers	U.S. Border Patrol	51.39	70.15	83.90	74.02	76.63	356.09
2	Spalding	U.S. Immigration & Customs Enforcement / DHS / HSI	60.88	97.55	76.74	72.39	69.52	377.08
3	Heitt	Department of State	58.83	81.25	82.52	74.67	89.94	387.21
4	Hood	Chesapeake Police Department	59.30	84.48	77.64	75.63	92.41	389.46
5	Pizzulli	Fairfax County Police Department	55.86	104.45	79.07	74.44	77.40	391.22
6	Steskla	Connecticut Department of Correction	54.99	80.26	91.41	89.73	74.85	391.24
7	Francis	U.S. Immigration & Customs Enforcement / DHS / HSI	50.47	93.60	107.13	64.79	78.98	394.97
8	Kieffer	Fairfax County Police Department	70.01	90.85	80.02	82.53	76.26	399.67
9	Biegert	San Antonio Police Department	68.46	82.93	75.34	76.92	103.64	407.29
10	Osborne	U.S. Immigration & Customs Enforcement / DHS	64.82	78.75	95.30	81.00	97.17	417.04
11	Dudley	U.S. Border Patrol	48.66	120.72	75.75	88.58	96.04	429.75
12	Hughes	Pamunkey Regional Jail	67.91	89.70	87.70	91.87	95.33	432.51
13	Kamensky	Montgomery County Police Department	58.79	105.14	68.42	69.10	134.13	435.58
14	Crandell	Montgomery County Police Department	69.13	137.73	69.04	83.04	78.34	437.28
15	Smith	Round Rock Police Department	72.31	95.78	100.50	73.02	101.53	443.14
16	Ryan S.	NCIS	69.86	99.44	119.62	80.54	78.61	448.07
17	Cavanaugh	Lancaster County Drug Task Force	75.04	121.93	82.43	76.76	95.81	451.97
		DNF = Did Not Finish DQ = Disqual	ified	NS = I	Vo Show		•	





LAW CONCENSION

Fairfax, Virginia / July 29th & 30th, 2016

TACTICAL DIVISION RESULTS

	Name	Agency		С	ourse of I	Fire	_	Final Tactical
	Name	Agency	1	2	3	4	5	Score
18	Claveau	Pamunkey Regional Jail	61.03	144.39	86.99	65.76	94.74	452.91
19	Lemieux	Middletown Police Department	59.84	113.35	94.56	85.95	101.55	455.25
20	Fenstermaker	Mohoning Township Police Department	80.50	107.15	95.41	87.01	85.30	455.37
21	Yang	U.S. Department of State / DSS	59.69	102.74	116.06	90.86	87.75	457.10
22	Kocevar	Montgomery County Police Department	62.65	104.96	136.99	78.95	74.07	457.62
23	Johnson	Prince George's County Police Department	74.31	98.51	93.14	79.71	122.98	468.65
24	Bowen	U.S. Customs & Border Protection	76.53	96.61	95.03	85.98	117.72	471.87
25	Fry	U.S. Immigration & Customs Enforcement / DHS / HSI	73.04	111.60	115.25	83.74	90.46	474.09
26	Schwarzenegger	City of Poughkeepsie Police Department	89.92	101.77	105.19	106.93	72.29	476.10
27	Holmes, Jr.	Norwalk Police Department	69.03	113.77	110.42	73.33	110.47	477.02
28	Rafferty	Berwick Police Department	72.12	116.37	88.96	96.91	103.29	477.65
29	Evans	U.S. Immigration & Customs Enforcement / DHS / HSI	61.94	129.60	118.20	89.57	82.65	481.96
30	Cherry	Chesapeake Police Department	85.07	115.39	118.27	81.86	102.24	502.83
31	Nast	Department of Homeland Security	91.02	127.07	92.00	68.85	127.21	506.15
32	Stapleton	Herndon Police Department	65.24	140.71	108.91	99.54	98.10	512.50
33	Souder	U.S. Army 7th SFG	71.93	127.39	110.17	115.06	88.34	512.89
34	Lee	U.S. Navy	85.43	106.45	152.11	119.51	75.82	539.32

DNF = Did Not Finish

DQ = Disqualified

NS = No Show

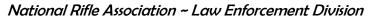






Fairfax, Virginia / July 29th & 30th, 2016

NI			С	ourse of I	Fire		Final
Name	Agency	1	2	3	4	5	Tactical Score
35 Pierce	Baltimore County Police Department	90.12	147.54	106.92	92.67	102.25	539.50
36 Foster	Luray Police Department	80.84	123.73	108.70	136.45	96.42	546.14
37 Seal	Luray Police Department	78.72	149.32	97.50	91.12	141.90	558.56
38 Scirpo	Middletown Police Department	57.62	204.99	91.04	101.05	108.30	563.00
39 Dickenshee	ts Montgomery County Police Department	87.61	139.98	111.97	128.90	96.45	564.91
40 Slocum	Chesapeake Police Department	82.61	151.36	121.31	114.67	98.56	568.51
41 Heacock	U.S. Army 7th SFG	77.77	154.97	111.42	110.70	115.85	570.71
42 Moore	Richmond Police Department	85.07	118.09	131.65	89.19	150.00	574.00
43 Ronan	Fairfax County Police Department	100.82	134.60	121.79	91.69	126.46	575.36
44 Kaufman	Chesapeake Police Department	94.56	102.42	139.69	112.52	131.56	580.75
45 Donor	Pennsylvania Fish & Boat Commission	89.68	126.13	141.06	101.97	126.49	585.33
46 Jones	Berkeley County Sheriff's Department	91.57	110.91	150.98	125.92	107.10	586.48
47 Jones	Fairfax County Police Department	87.15	131.55	155.65	128.33	115.18	617.86
48 Jara	City of Fairfax Police Department	79.67	153.20	139.37	107.38	148.41	628.03
49 Macey	Lancaster County Drug Task Force	86.07	176.00	110.85	96.25	162.37	631.54
50 Smetana	Baltimore County Police Department	89.55	210.42	131.73	83.52	119.89	635.11
51 Smith	NCIS	83.37	135.10	150.69	120.11	163.29	652.56
•	DNF = Did Not Finish	DQ = Disqualified	NS = 1	No Show			

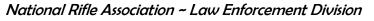






Fairfax, Virginia / July 29th & 30th, 2016

	Nama	A		С	ourse of I	Fire		Final
	Name	Agency	1	2	3	4	5	Tactica Score
52	Perry	Essex County Sheriff's Office	122.90	139.22	117.87	109.77	165.88	655.64
53	DiPippa	Fairfax County Police Department	114.08	125.19	146.54	144.24	125.93	655.98
54	Blecker	Prince George's County Police Department	89.16	152.40	182.22	109.55	132.73	666.06
55	Smolko	Pennsylvania Fish & Boat Commission	88.56	160.26	139.75	131.70	146.87	667.14
56	Copenhaver	Virginia State Police	117.91	160.19	127.03	129.49	139.60	674.22
57	Suzanne M.	NCIS	79.24	158.08	165.05	123.72	156.01	682.10
58	Austin	Montgomery County Sheriff's Office	83.37	121.21	195.67	135.07	147.19	682.51
59	Martell	Prince George's County Police Department	124.94	157.54	138.64	135.55	131.99	688.66
60	Owens	Luray Police Department	112.26	126.67	154.43	171.29	126.88	691.53
61	Simon	Town of Vienna Police Department	112.14	152.47	132.27	101.91	202.70	701.49
62	Bennett	Fairfax County Police Department	137.73	141.22	131.94	121.45	171.36	703.70
63	Lopez	Diplomatic Security Service	105.94	134.93	229.91	108.56	128.79	708.13
64	Fox	Lord Fairfax Community College Police Department	134.15	150.66	161.42	128.68	146.60	721.51
65	Campbell	Richmond Police Department	92.83	122.51	159.97	183.10	190.47	748.88
66	Ouimet	Hampden County Sheriff's Department	113.77	146.44	187.24	176.81	141.67	765.93
67	Grace	Maryland National Capital Park Police	110.30	166.72	161.27	159.06	170.73	768.08
68	Grimes	Prince George's County Police Department	112.61	126.59	207.46	114.80	218.49	779.95
		DNF = Did Not Finish DQ = Disqu	ualified	NS = 1	No Show			







Fairfax, Virginia / July 29th & 30th, 2016

	Name	Aganov		С	ourse of I	Fire		Final Tactical
	name	Agency	1	2	3	4	5	Score
69	Bowers	Fairfax County Police Department	142.61	188.75	144.63	155.97	158.45	790.41
70	Humphrey	Berkeley County Sheriff's Department	158.69	139.33	201.55	156.05	173.49	829.11
71	Jones, Jr.	Fairfax County Police Department	122.50	192.18	199.38	141.69	189.26	845.01
72	Espinas	Montgomery County Sheriff's Office	111.18	232.28	152.64	175.05	196.02	867.17
73	Yutzy	Duke Energy	157.51	177.03	179.97	145.09	208.05	867.65
74	Pelletier	Army National Guard	95.78	245.96	176.45	166.35	191.60	876.14
75	Lalancette	Hampden County Sheriff's Department	120.07	298.77	158.65	144.00	159.52	881.01
76	Wilson	Virginia State Police	134.71	144.63	311.98	182.27	150.93	924.52
77	Okonski	Fairfax County Police Department	150.02	200.43	189.85	167.37	219.13	926.80
78	O'Keefe	Hampden County Sheriff's Department	170.95	201.35	248.17	175.58	171.69	967.74
79	Kiendzior	Hampden County Sheriff's Department	151.88	253.20	232.00	187.38	157.06	981.52
80	Keitz	Fairfax County Police Department	107.76	182.08	158.94	180.59	357.35	986.72
81	Balser	Montgomery County Sheriff's Office	120.27	150.94	233.68	204.06	286.16	995.11
82	Colorado	Fairfax County Police Department	128.28	280.87	308.94	123.65	225.09	1066.83
83	Juelharte	Town of Vienna Police Department	143.05	213.57	342.00	155.83	227.38	1081.83
84	Briggs	Fairfax County Police Department	114.03	171.73	530.00	155.75	113.05	1084.56
85	Dawson	VCU Police Department	106.28	145.11	560.00	151.39	172.36	1135.14
		DNF = Did Not Finish DQ = Disqualifi	ied	NS = 1	No Show			



National Rifle Association ~ Law Enforcement Division

TACTICAL POLICE COMPETITION



Fairfax, Virginia / July 29th & 30th, 2016

	Name	A		Final				
	Name	Agency		2	3	4	5	Tactical Score
86	M.B.	Prince George's County Police Department	129.56	DNF	DNF	125.33	122.58	377.47
87	Low	U.S. Secret Service						NS
88	Davenport	Fairfax County Police Department						NS
89	Snyder	Cheltenham Township Police Department						NS
90	McGrath	Diplomatic Security Service						NS
91	Klotz	Maryland National Capital Park Police						NS
92	Finks	Department of Homeland Security						NS
93	Malinowski	Prince George's County Police Department						NS
		DNF = Did Not Finish DQ = Disqualit	fied	NS = I	Vo Show			





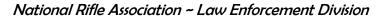


Fairfax, Virginia / July 29th & 30th, 2016

INVITATIONAL DIVISION RESULTS

Name				Final Tactical			
	Nume		2	3	4	5	Score
1	Judd	66.39	110.45	99.70	115.99	83.27	475.80
2	Whitman	82.92	132.76	168.57	121.05	152.93	658.23
	DNF = Did Not Fini	sh	DQ = Di	squalified	N	S = No Show	



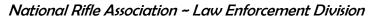






PATROL DIVISION TEAM RESULTS

	Agency	Memi	bers	Final Tactical Team Score
1	U.S. Immigration & Customs Enforcement / DHS	Wood	Albarran	920.14
2	Fairfax County Police Department	Sloan	Roeske	959.26
3	Fairfax County Police Department	Hanidias	Lehr	980.09
4	Dorchester County Sheriff's Office	Lundberg	Post	1046.19
5	U.S. Immigration & Customs Enforcement / DHS / HSI	Dwyer	Barney	1055.00
6	Dorchester County Sheriff's Office	Billings	Turbeville	1067.49
7	Richmond Police Department (Retired)	Talbert	Pearce	1070.54
8	U.S. Border Patrol	Wiesner	Wellington	1222.58
9	U.S. Army	Billstein	Guthrie	1494.93
	$DNF = Did \ Not \ Finish$ $DQ = Disquality$	fied NS = No She	ow	







Fairfax, Virginia / July 29th & 30th, 2016

embers	Final Tactical Team Score
Francis	772.05
Heitt	844.31
Hughes	885.42
Cherry	892.29
Bowen	901.62
Heiden	951.15
Fry	956.05
Lemieux	1018.25
Jesuitas	1061.57
Heacock	1083.60
Seal	1104.70
Suzanne M.	1130.17
Kaufman	1149.26
Smetana	1174.61
Campbell	1322.88
Jones	1415.59
Ouimet	1733.67
Balser	1862.28
Kiendzior	1862.53